









Reduce Your Costs in Engineering and Purchasing



PURRB-95G Corr. Tubing PURRB

3D View

To activate the interactive 3D view, you must trust this document (see hint on the top) in Adobe Acrobat and click on the question mark.





Zoom

Moves you toward or away from objects in the scene when you drag vertically. You can also zoom with the hand tool by holding down Shift as you drag.



Moves the model vertically and horizontally only. You can also pan with the hand tool: Ctrl-drag.



💠 Rotate

Turns 3D objects around relative to the screen. How the objects move depends on the starting view, where you start dragging and the direction in which you drag.









Create Your Individual 3D PDF Datasheet




Learn How to Create Your BIM Product Catalog Reduce Your Costs in Engineering and Purchasing



PURRB-95G
Corr. Tubing PURRB

2D Derivation

ISO View

















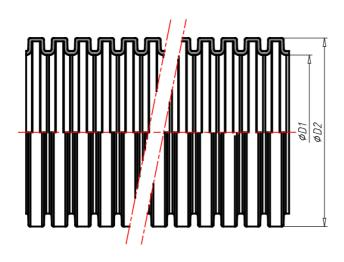


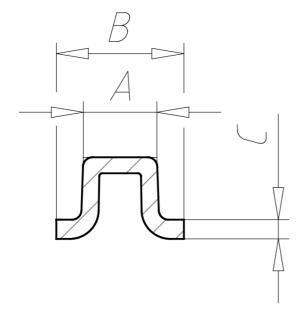
Create Your Individual 3D PDF Datasheet Learn How to Create Your Mechanical Product Catalog Learn How to Create Your BIM Product Catalog Reduce Your Costs in Engineering and Purchasing



PURRB-95G
Corr. Tubing PURRB

Technical Drawings













Create Your Individual 3D PDF Datasheet





Reduce Your Costs in Engineering and Purchasing



PURRB-95G Corr. Tubing PURRB

Technical Data

INFO (PDF Info)	Data Sheet
FB (Color)	black
NW (Nominal width)	95G
A (Length / mm)	4.7
B (Length / mm)	8.8
C (Height / mm)	>= 0.50
D2 (Diameter / mm)	106
D1 (Diameter / mm)	90
BRS (Bending radius (stat.) / mm)	180
BRD (Bending radius (dyn.) / mm)	410
CNSMASSEXACT (Weight / kg/100m)	+/- 100
VE (Purch. Unit / m)	10/30









Create Your Individual 3D PDF Datasheet









PURRB-95G
Corr. Tubing PURRB

Bill of Materials

N°	Name	Description	Amount
1.1		PURRB-95G	1