## **3D PDF DATASHEET**












Reduce Your Costs in Engineering and Purchasing



## TKKSB-42BLIND Cable Stars

## 3D View

To activate the interactive 3D view, you must trust this document (see hint on the top) in Adobe Acrobat and click on the question mark.





## Zoom

Moves you toward or away from objects in the scene when you drag vertically. You can also zoom with the hand tool by holding down Shift as you drag.



Moves the model vertically and horizontally only. You can also pan with the hand tool: Ctrl-drag.



## 💠 Rotate

Turns 3D objects around relative to the screen. How the objects move depends on the starting view, where you start dragging and the direction in which you drag.











Create Your Individual 3D PDF Datasheet





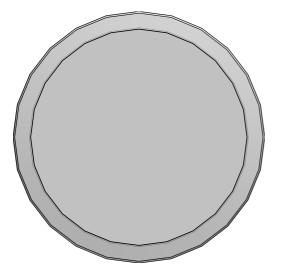




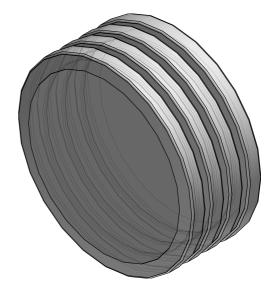
TKKSB-42BLIND Cable Stars


2D Derivation

ISO View



















Create Your Individual 3D PDF Datasheet Learn How to Create Your Mechanical Product Catalog

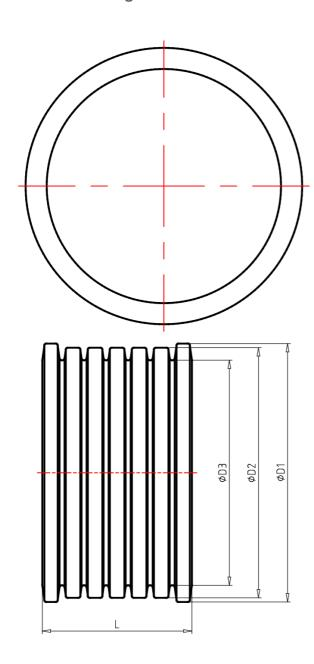






TKKSB-42BLIND Cable Stars

# **Technical Drawings**



# 3D PDF DATASHEET









Create Your Individual 3D PDF Datasheet Learn How to Create Your Mechanical Product Catalog Learn How to Create Your BIM
Product Catalog

Reduce Your Costs in Engineering and Purchasing



TKKSB-42BLIND Cable Stars

## **Technical Data**

INFO (PDF Info)	Data Sheet
FB (Colour)	black
NW (Nominal width / mm)	42
D1 (Diameter / mm)	50
D2 (Diameter / mm)	0
D3 (Diameter / mm)	43
L (Length / mm)	20.2
VE (pcs.)	10

# 3D PDF DATASHEET









Create Your Individual 3D PDF Datasheet









TKKSB-42BLIND Cable Stars

## **Bill of Materials**

N°	Name	Description	Amount
1.1		TKKSB-42BLIND	1